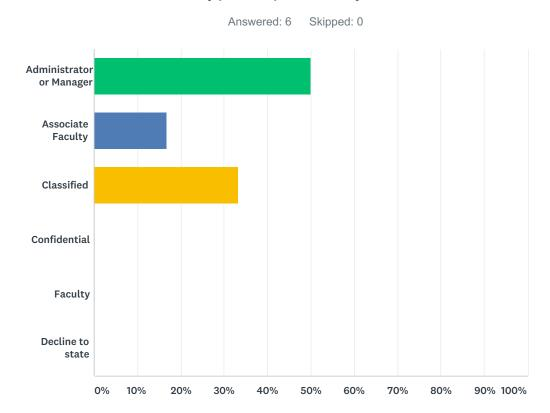
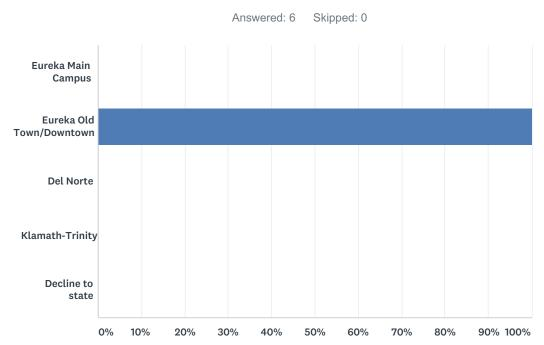
### Q1 Please indicate the type of position you hold with the College.



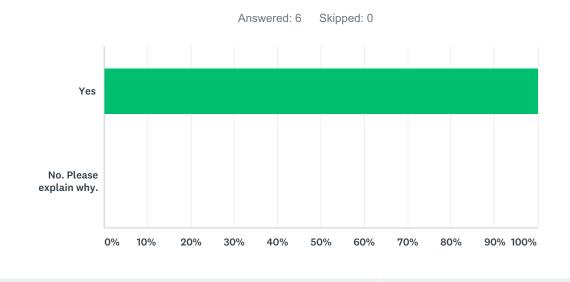
ANSWER CHOICES	RESPONSES	
Administrator or Manager	50.00%	3
Associate Faculty	16.67%	1
Classified	33.33%	2
Confidential	0.00%	0
Faculty	0.00%	0
Decline to state	0.00%	0
TOTAL		6



### Q2 What is your primary campus or site?

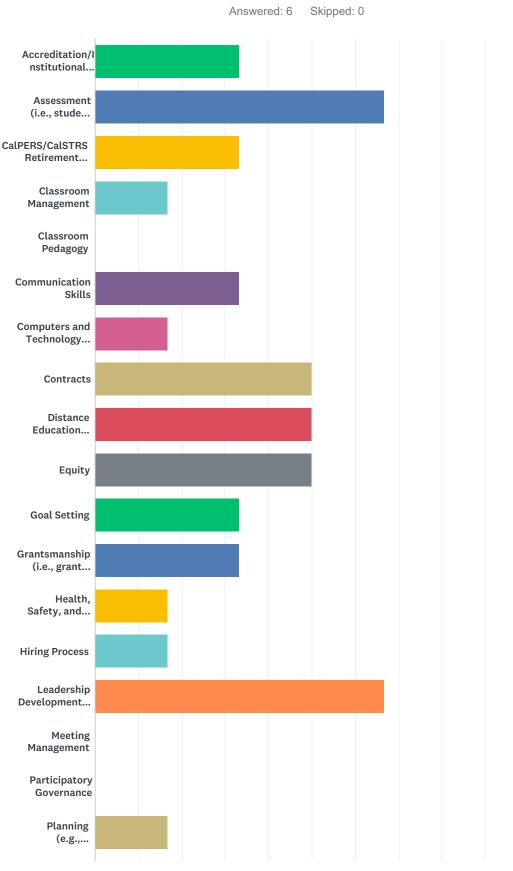
ANSWER CHOICES	RESPONSES	
Eureka Main Campus	0.00%	0
Eureka Old Town/Downtown	100.00%	6
Del Norte	0.00%	0
Klamath-Trinity	0.00%	0
Decline to state	0.00%	0
TOTAL		6

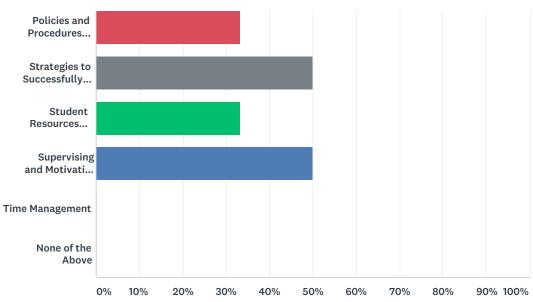
# Q3 Do you feel that you were given enough opportunity to participate in professional development activities during 2017-18?



ANSWER CHOICES		RESPONSES	
Yes		100.00%	6
No. Please explain why.		0.00%	0
TOTAL			6
#	NO. PLEASE EXPLAIN WHY.	DATE	
	There are no responses.		

# Q4 Please select the workshop topic(s) that you are interested in attending next year.

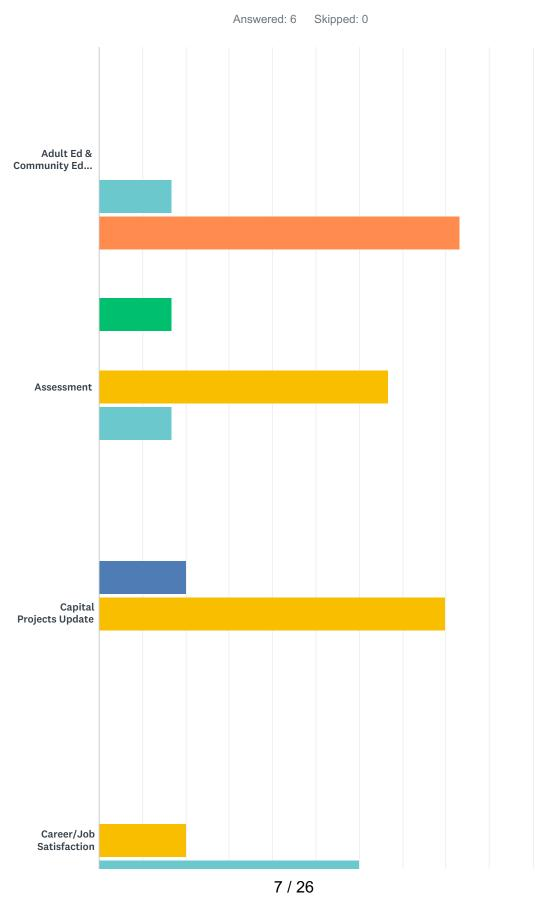


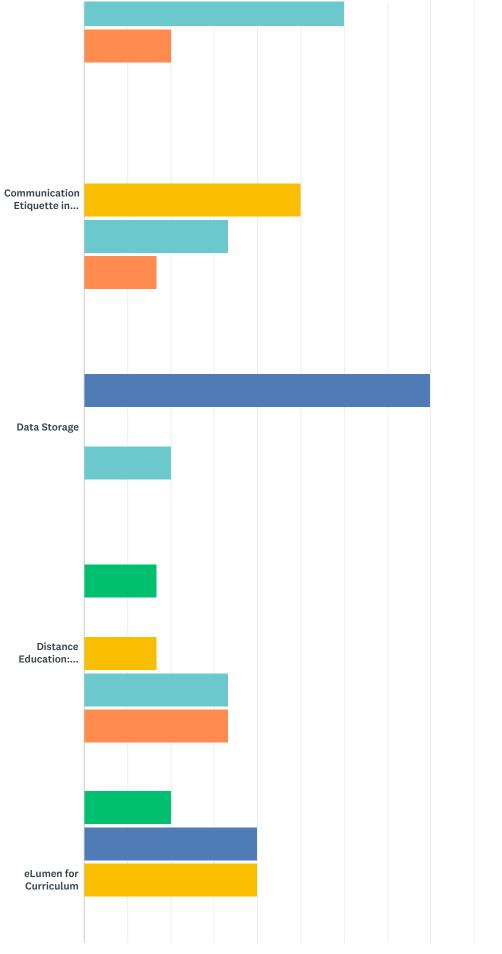


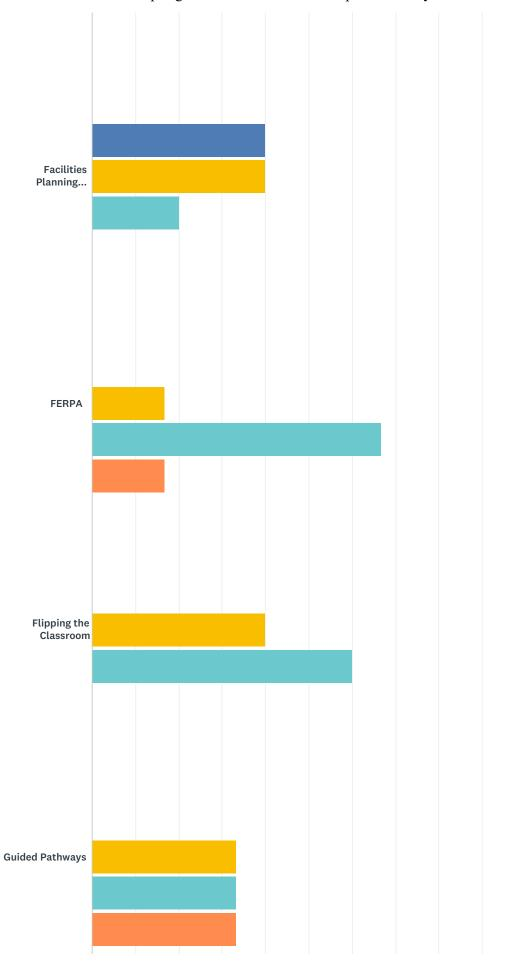
ANSWER CHOICES	RESPONSE	S
Accreditation/Institutional Effectiveness	33.33%	2
Assessment (i.e., student learning outcomes)	66.67%	4
CalPERS/CalSTRS Retirement Planning	33.33%	2
Classroom Management	16.67%	1
Classroom Pedagogy	0.00%	0
Communication Skills	33.33%	2
Computers and Technology (e.g., Microsoft Office Applications, Canvas, Datatel/WebAdvisor)	16.67%	1
Contracts	50.00%	3
Distance Education Pedagogy	50.00%	3
Equity	50.00%	3
Goal Setting	33.33%	2
Grantsmanship (i.e., grant writing and/or grant management	33.33%	2
Health, Safety, and Emergency Preparedness	16.67%	1
Hiring Process	16.67%	1
Leadership Development Skills	66.67%	4
Meeting Management	0.00%	0
Participatory Governance	0.00%	0
Planning (e.g., strategic, education master plan, facilities, financial, technology)	16.67%	1
Policies and Procedures (e.g., student handbook, faculty handbook)	33.33%	2
Strategies to Successfully Navigate Change	50.00%	3
Student Resources (e.g., mental health)	33.33%	2
Supervising and Motivating Employees	50.00%	3

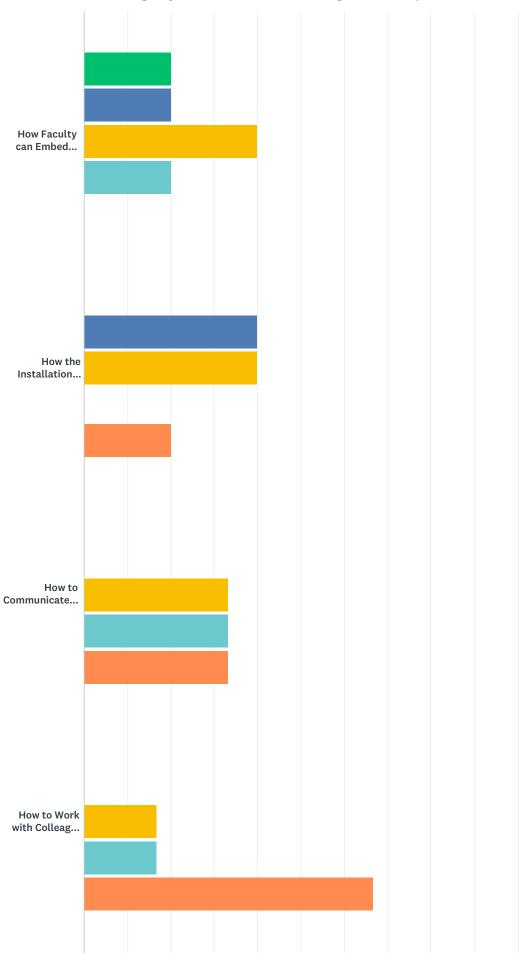
Time Management	0.00%	0
None of the Above	0.00%	0
Total Respondents: 6		

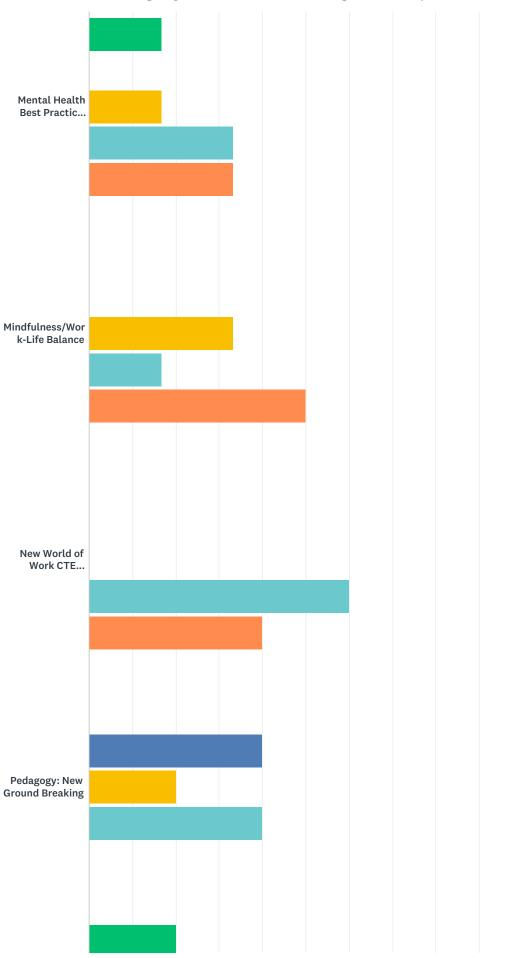
### Q5 Please rate the following presentation proposals for 2018 Convocation based on your interest in attending.

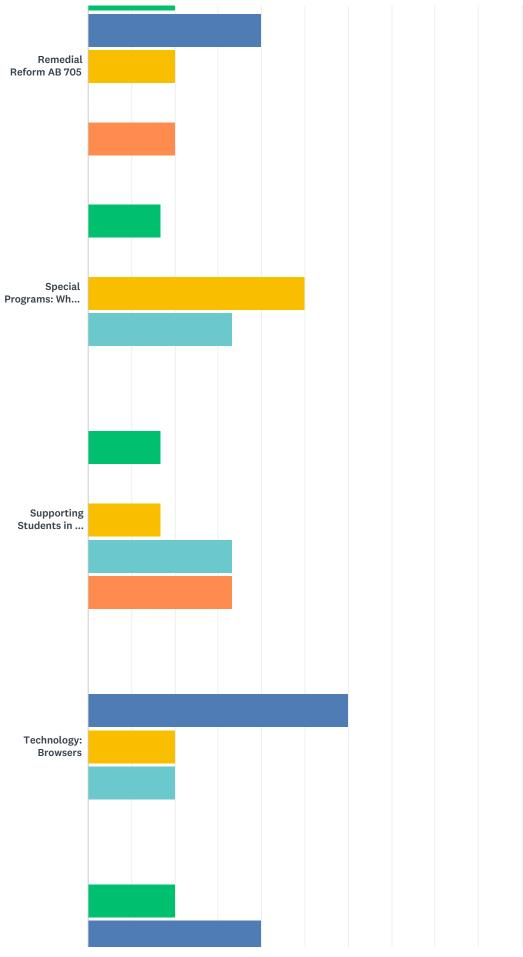


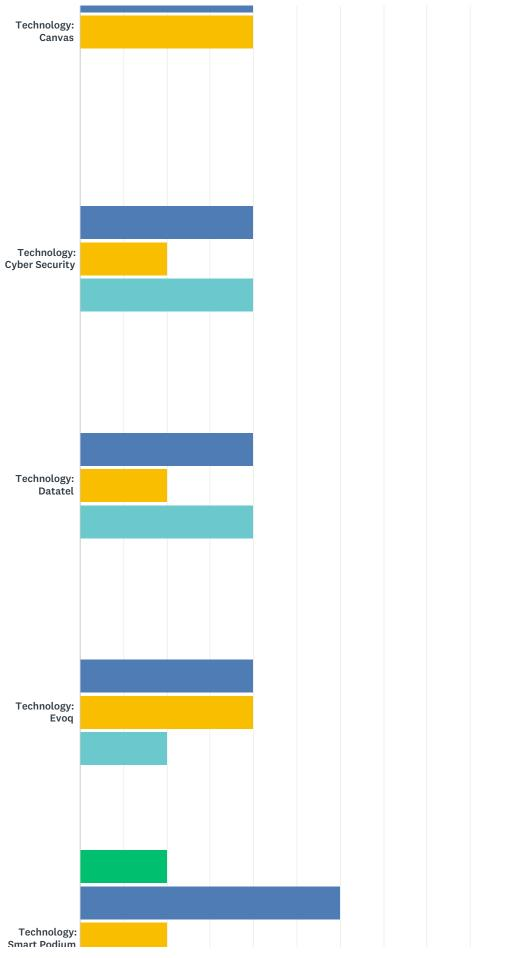


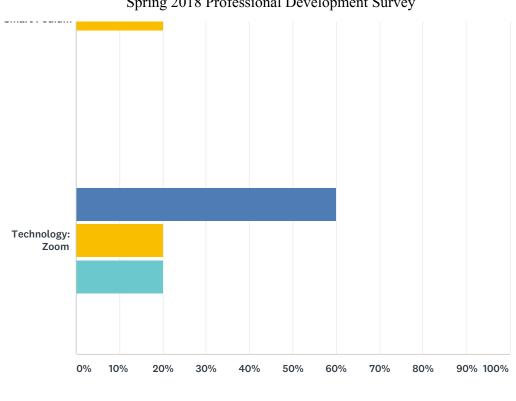












(no label)

Spring 2018 Professional Development Survey

No/Little Interest **Highly Interested** 

**Guided Pathways** 

**NO/LITTLE** (NO **MODERATELY** (NO HIGHLY TOTAL INTEREST LABEL) **INTERESTED** LABEL) **INTERESTED** Adult Ed & Community Ed: What is Adult Ed? What is 0.00% 0.00% 0.00% 16.67% 83.33% Community Ed? 0 0 5 6 0 1 0.00% 66.67% 0.00% 16.67% 16.67% Assessment 6 1 0 4 1 0 Capital Projects Update 0.00% 20.00% 80.00% 0.00% 0.00% 0 1 4 0 5 0 Career/Job Satisfaction 0.00% 20.00% 20.00% 0.00% 60.00% 5 0 0 1 3 1 0.00% 0.00% 50.00% 16.67% Communication Etiquette in a Digital Age 33.33% 3 2 6 0 0 1 Data Storage 0.00% 80.00% 0.00% 20.00% 0.00% 0 4 0 0 5 1 0.00% 16.67% 33.33% 33.33% 16.67% Distance Education: Technology Academy 6 0 2 2 1 1 eLumen for Curriculum 20.00% 40.00% 40.00% 0.00% 0.00% 1 2 2 0 0 5 0.00% Facilities Planning Committee: How to Use Surplus 0.00% 40.00% 40.00% 20.00% and Other Facilities Q&A 5 0 2 2 1 0 **FERPA** 0.00% 0.00% 16.67% 66.67% 16.67% 0 0 1 4 1 6 Flipping the Classroom 0.00% 0.00% 40.00% 60.00% 0.00% 0 0 2 3 0 5

Moderately Interested

(no label)

0.00%

0

33.33%

2

33.33%

2

33.33%

2

6

0.00%

0

How Faculty can Embed Information Literacy Skills into Courses Most Effectively	20.00% 1	20.00% 1	40.00% 2	20.00% 1	0.00% 0	5
How the Installation of the Native American Basket Collection Can be Used for Interdisciplinary Coursework Preparation	0.00% 0	40.00% 2	40.00% 2	0.00% 0	20.00% 1	5
How to Communicate Effectively with Co-Workers: Emails & Other Non-Verbal Communication	0.00% 0	0.00% 0	33.33% 2	33.33% 2	33.33% 2	6
How to Work with Colleagues Undergoing Mental Stress and Mental Illness	0.00% 0	0.00% 0	16.67% 1	16.67% 1	66.67% 4	6
Mental Health Best Practices on Serving Students with Severe Learning Disabilities	16.67% 1	0.00% 0	16.67% 1	33.33% 2	33.33% 2	6
Mindfulness/Work-Life Balance	0.00% 0	0.00% 0	33.33% 2	16.67% 1	50.00% 3	6
New World of Work CTE Special Training	0.00% 0	0.00% 0	0.00%	60.00% 3	40.00% 2	5
Pedagogy: New Ground Breaking	0.00% 0	40.00% 2	20.00% 1	40.00% 2	0.00% 0	5
Remedial Reform AB 705	20.00% 1	40.00% 2	20.00% 1	0.00% 0	20.00% 1	5
Special Programs: What They Are and What They Do to Help Students	16.67% 1	0.00%	50.00% 3	33.33% 2	0.00%	6
Supporting Students in the Classroom and Beyond the Classroom	16.67% 1	0.00% 0	16.67% 1	33.33% 2	33.33% 2	6
Technology: Browsers	0.00% 0	60.00% 3	20.00% 1	20.00% 1	0.00%	5
Technology: Canvas	20.00% 1	40.00% 2	40.00% 2	0.00% 0	0.00% 0	5
Technology: Cyber Security	0.00% 0	40.00% 2	20.00% 1	40.00% 2	0.00% 0	5
Technology: Datatel	0.00% 0	40.00% 2	20.00% 1	40.00% 2	0.00%	5
Technology: Evoq	0.00% 0	40.00% 2	40.00% 2	20.00% 1	0.00%	5
Technology: Smart Podium	20.00%	60.00% 3	20.00%	0.00%	0.00%	5

# Q6 Is there another topic that has not already been listed, or a subtopic, that you would like to see offered? Please include the target audience with your suggestion.

Answered: 0 Skipped: 6

#	RESPONSES	DATE
	There are no responses.	

### Q7 Is there an outstanding speaker/presenter that you would like to see invited to College of the Redwoods? Please include the target audience with your suggestion.

Answered: 0 Skipped: 6

#	RESPONSES	DATE
	There are no responses.	

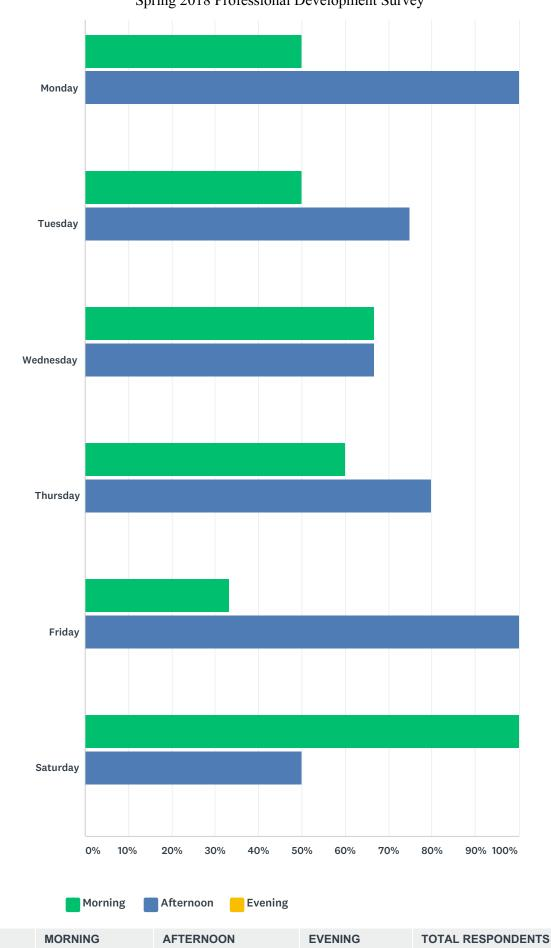
# Q8 Would you be willing to present a professional development training workshop? If yes, include your name, email address and the topics you would be interested in presenting.

Answered: 1 Skipped: 5

#	RESPONSES	DATE
1	Prudence Ratliff - What is Adult Ed/What is Community Ed.	4/10/2018 8:25 AM

Q9 Please select the top three day/time slots that you would most likely participate in professional development activities during the SEMESTER.

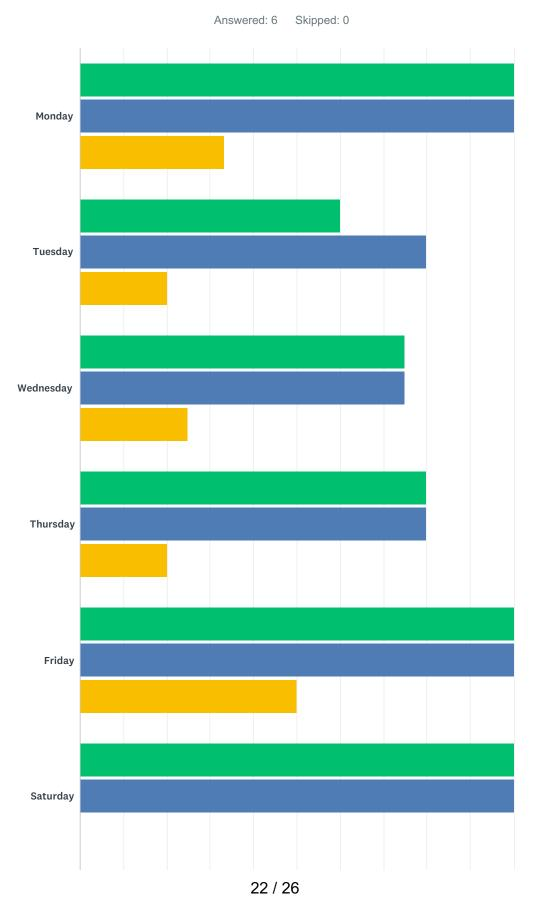
Answered: 6 Skipped: 0

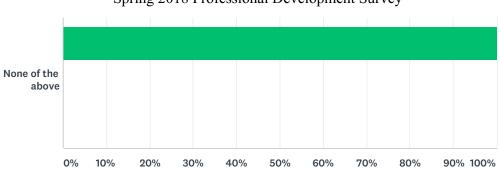


Spring 2018 Professional Development Survey

Monday	50.00%	100.00%	0.00%	
-	2	4	0	4
Tuesday	50.00%	75.00%	0.00%	
	2	3	0	4
Wednesday	66.67%	66.67%	0.00%	
	2	2	0	3
Thursday	60.00%	80.00%	0.00%	
	3	4	0	5
Friday	33.33%	100.00%	0.00%	
	1	3	0	3
Saturday	100.00%	50.00%	0.00%	
	2	1	0	2

## Q10 Please select the top three day/time slots that you would most likely participate in professional development activities during the SUMMER.



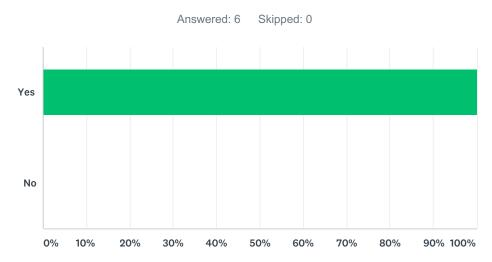


Morning

Afternoon Evening

	MORNING	AFTERNOON	EVENING	TOTAL RESPONDENTS
Monday	100.00% 3	100.00% 3	33.33% 1	3
Tuesday	60.00% 3	80.00% 4	20.00% 1	5
Wednesday	75.00% 3	75.00% 3	25.00% 1	4
Thursday	80.00% 4	80.00% 4	20.00% 1	5
Friday	100.00% 2	100.00% 2	50.00% 1	2
Saturday	100.00% 1	100.00% 1	0.00% 0	1
None of the above	100.00% 1	0.00% 0	0.00% 0	1

# Q11 If a day-long professional development workshop series was offered during the summer, would you be interested in attending?



ANSWER CHOICES	RESPONSES	
Yes	100.00%	6
No	0.00%	0
TOTAL		6

# Q12 Are there times during the year that you are not available to attend professional development workshops?

Answered: 2 Skipped: 4

#	RESPONSES	DATE
1	Yes, From early Feb. to late Sept can sometimes be difficult.	4/10/2018 8:27 AM
2	N/A	4/9/2018 4:15 PM

# Q13 Please provide any general comments that you have about professional development.

Answered: 1 Skipped: 5

#	RESPONSES	DATE
1	It would be great if there was a way to utilize Community Ed for some courses such as Microsoft Office or Emerging Leaders.	4/10/2018 8:27 AM